Word-based models

Colin Cherry National Research Council Canada

(Slides by Philipp Koehn)

MT Marathon 2012

Lexical Translation

How to translate a word → look up in dictionary

Haus — house, building, home, household, shell.

- Multiple translations
 - some more frequent than others
 - for instance: house, and building most common
 - special cases: Haus of a snail is its shell
- Note: In all lectures, we translate from a foreign language into English

Collect Statistics

Look at a parallel corpus (German text along with English translation)

Translation of Haus	Count
house	8,000
building	1,600
home	200
household	150
shell	50

Estimate Translation Probabilities

Maximum likelihood estimation

$$p_f(e) = \begin{cases} 0.8 & \text{if } e = \text{house,} \\ 0.16 & \text{if } e = \text{building,} \\ 0.02 & \text{if } e = \text{home,} \\ 0.015 & \text{if } e = \text{household,} \\ 0.005 & \text{if } e = \text{shell.} \end{cases}$$

A Model of Translation

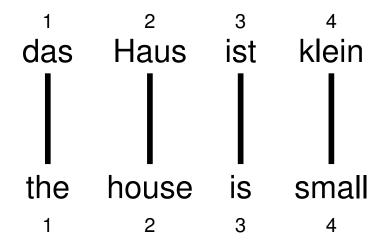
- Goal: build a model $p(\mathbf{e}|\mathbf{f})$
- where e and f are complete English and Foreign sentences.
- To help, we'll introduce an alignment a to explain how f generates e in terms of word-level translation decisions.

$$p(\mathbf{e}|\mathbf{f}) = \sum_{a} p(\mathbf{e}, a|\mathbf{f})$$

• If we can learn $p(\mathbf{e}|\mathbf{f})$ from data, we can use it to collect lexical translation probabilities, to align parallel sentences, or to translate new sentences.

Alignment

• In a parallel text (or when we translate), we align words in one language with the words in the other



• Word positions are numbered 1–4

Alignment Function

• Formalizing alignment with an alignment function

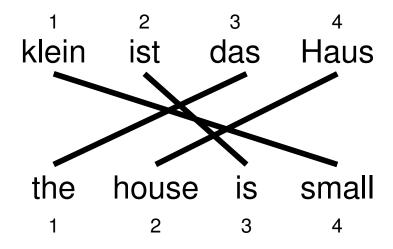
ullet Mapping an English target word at position i to a German source word at position j with a function $a:i \to j$

• Example

$$a: \{1 \to 1, 2 \to 2, 3 \to 3, 4 \to 4\}$$

Reordering

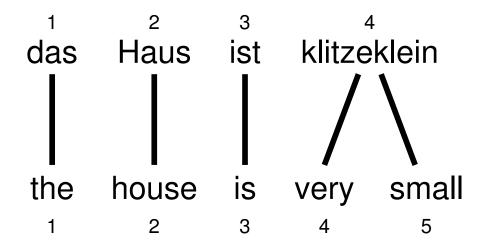
Words may be reordered during translation



$$a: \{1 \to 3, 2 \to 4, 3 \to 2, 4 \to 1\}$$

One-to-Many Translation

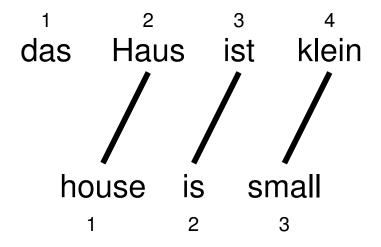
A source word may translate into multiple target words



$$a: \{1 \to 1, 2 \to 2, 3 \to 3, 4 \to 4, 5 \to 4\}$$

Dropping Words

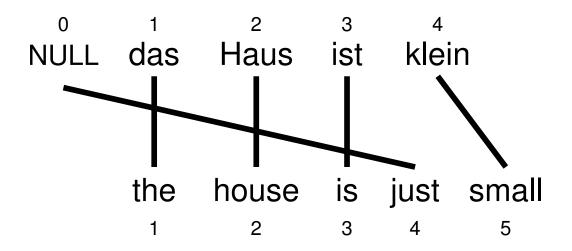
Words may be dropped when translated (German article das is dropped)



$$a: \{1 \to 2, 2 \to 3, 3 \to 4\}$$

Inserting Words

- Words may be added during translation
 - The English just does not have an equivalent in German
 - We still need to map it to something: special NULL token



$$a: \{1 \to 1, 2 \to 2, 3 \to 3, 4 \to 0, 5 \to 4\}$$

IBM Model 1

- Generative model: break up translation process into smaller steps
 - IBM Model 1 only uses lexical translation
- Translation probability
 - for a foreign sentence $\mathbf{f} = (f_1, ..., f_{l_f})$ of length l_f
 - to an English sentence $\mathbf{e}=(e_1,...,e_{l_e})$ of length l_e
 - with an alignment of each English word e_j to a foreign word f_i according to the alignment function $a:j\to i$

$$p(\mathbf{e}, a|\mathbf{f}) = \frac{\epsilon}{(l_f + 1)^{l_e}} \prod_{j=1}^{l_e} t(e_j|f_{a(j)})$$

- parameter ϵ is a normalization constant

Start with a German sentence

das Haus ist klein

$$p(\mathbf{e}, a|\mathbf{f})$$

Select length with probability ϵ

1 2 3 4

$$p(\mathbf{e}, a|\mathbf{f}) = \epsilon$$

Each position selects a generator

das Haus ist klein Haus ist klein
$$\mathbf{l}$$
 \mathbf{l} \mathbf

Words are selected according to generators

$$p(\mathbf{e}, a|\mathbf{f}) = \frac{\epsilon}{(l_f + 1)^{l_e}} \prod_{j=1}^{l_e} t(e_j|f_{a(j)})$$

Example

das

e	t(e f)
the	0.7
that	0.15
which	0.075
who	0.05
this	0.025

Н	โลเ	118	
		ul	,

e	t(e f)
house	8.0
building	0.16
home	0.02
household	0.015
shell	0.005

e	t(e f)
is	8.0
's	0.16
exists	0.02
has	0.015
are	0.005

e	t(e f)
small	0.4
little	0.4
short	0.1
minor	0.06
petty	0.04

$$p(e, a|f) = \frac{\epsilon}{4^4} \times t(\text{the}|\text{das}) \times t(\text{house}|\text{Haus}) \times t(\text{is}|\text{ist}) \times t(\text{small}|\text{klein})$$
$$= \frac{\epsilon}{4^4} \times 0.7 \times 0.8 \times 0.8 \times 0.4$$
$$= 0.0007\epsilon$$

Learning Lexical Translation Models

- ullet We would like to estimate the lexical translation probabilities t(e|f) from a parallel corpus
- ... but we do not have the alignments
- Chicken and egg problem
 - if we had the alignments,
 - → we could estimate the *parameters* of our generative model
 - if we had the parameters,
 - → we could estimate the *alignments*

- Incomplete data
 - if we had complete data, would could estimate model
 - if we had model, we could fill in the gaps in the data
- Expectation Maximization (EM) in a nutshell
 - 1. initialize model parameters (e.g. uniform)
 - 2. assign probabilities to the missing data
 - 3. estimate model parameters from completed data
 - 4. iterate steps 2–3 until convergence

... la maison ... la maison blue ... la fleur ...

the house ... the blue house ... the flower ...

- Initial step: all alignments equally likely
- Model learns that, e.g., la is often aligned with the

... la maison ... la maison blue ... la fleur ...

... the house ... the blue house ... the flower ...

- After one iteration
- Alignments, e.g., between la and the are more likely

... la maison ... la maison bleu ... la fleur ...

I la maison ... la maison bleu ... la fleur ...

La maison ... la maison bleu ... la fleur ...

La maison ... la maison bleu ... la fleur ...

La maison ... la maison bleu ... la fleur ...

La maison ... la maison bleu ... la fleur ...

- After another iteration
- It becomes apparent that alignments, e.g., between fleur and flower are more likely (pigeon hole principle)

- Convergence
- Inherent hidden structure revealed by EM

... la maison ... la maison bleu ... la fleur ... the house ... the blue house ... the flower ... p(la|the) = 0.453p(le|the) = 0.334p(maison|house) = 0.876p(bleu|blue) = 0.563

Parameter estimation from the aligned corpus

IBM Model 1 and EM

- EM Algorithm consists of two steps
- Expectation-Step: Apply model to the data
 - parts of the model are hidden (here: alignments)
 - using the model, assign probabilities to possible values
- Maximization-Step: Estimate model from data
 - take assign values as fact
 - collect counts (weighted by probabilities)
 - estimate model from counts
- Iterate these steps until convergence

IBM Model 1 and EM

- We need to be able to compute:
 - Expectation-Step: probability of alignments
 - Maximization-Step: count collection

IBM Model 1 and EM

Probabilities

$$p(\text{the}|\text{la}) = 0.7$$
 $p(\text{house}|\text{la}) = 0.05$
 $p(\text{the}|\text{maison}) = 0.1$ $p(\text{house}|\text{maison}) = 0.8$

Alignments

la ••• the maison• house maison• house maison• house maison• house maison• house maison• house
$$p(\mathbf{e}, a|\mathbf{f}) = 0.56$$
 $p(\mathbf{e}, a|\mathbf{f}) = 0.035$ $p(\mathbf{e}, a|\mathbf{f}) = 0.08$ $p(\mathbf{e}, a|\mathbf{f}) = 0.005$ $p(a|\mathbf{e}, \mathbf{f}) = 0.08$ $p(a|\mathbf{e}, \mathbf{f}) = 0.007$

Counts

$$c(\text{the}|\text{la}) = 0.824 + 0.052 \qquad c(\text{house}|\text{la}) = 0.052 + 0.007 \\ c(\text{the}|\text{maison}) = 0.118 + 0.007 \qquad c(\text{house}|\text{maison}) = 0.824 + 0.118$$

- We need to compute $p(a|\mathbf{e}, \mathbf{f})$
- Applying the chain rule:

$$p(a|\mathbf{e}, \mathbf{f}) = \frac{p(\mathbf{e}, a|\mathbf{f})}{p(\mathbf{e}|\mathbf{f})}$$

• We already have the formula for $p(\mathbf{e}, \mathbf{a}|\mathbf{f})$ (definition of Model 1)

• We need to compute $p(\mathbf{e}|\mathbf{f})$

$$p(\mathbf{e}|\mathbf{f}) = \sum_{a} p(\mathbf{e}, a|\mathbf{f})$$

$$= \sum_{a(1)=0}^{l_f} \dots \sum_{a(l_e)=0}^{l_f} p(\mathbf{e}, a|\mathbf{f})$$

$$= \sum_{a(1)=0}^{l_f} \dots \sum_{a(l_e)=0}^{l_f} \frac{\epsilon}{(l_f + 1)^{l_e}} \prod_{j=1}^{l_e} t(e_j|f_{a(j)})$$

$$p(\mathbf{e}|\mathbf{f}) = \sum_{a(1)=0}^{l_f} \dots \sum_{a(l_e)=0}^{l_f} \frac{\epsilon}{(l_f+1)^{l_e}} \prod_{j=1}^{l_e} t(e_j|f_{a(j)})$$

$$= \frac{\epsilon}{(l_f+1)^{l_e}} \sum_{a(1)=0}^{l_f} \dots \sum_{a(l_e)=0}^{l_f} \prod_{j=1}^{l_e} t(e_j|f_{a(j)})$$

$$= \frac{\epsilon}{(l_f+1)^{l_e}} \prod_{j=1}^{l_e} \sum_{i=0}^{l_f} t(e_j|f_i)$$

- Note the trick in the last line
 - removes the need for an exponential number of products
 - → this makes IBM Model 1 estimation tractable

The Trick

(case
$$l_e = l_f = 2$$
)

$$\sum_{a(1)=0}^{2} \sum_{a(2)=0}^{2} = \frac{\epsilon}{3^{2}} \prod_{j=1}^{2} t(e_{j}|f_{a(j)}) =$$

$$= t(e_{1}|f_{0}) \ t(e_{2}|f_{0}) + t(e_{1}|f_{0}) \ t(e_{2}|f_{1}) + t(e_{1}|f_{0}) \ t(e_{2}|f_{2}) +$$

$$+ t(e_{1}|f_{1}) \ t(e_{2}|f_{0}) + t(e_{1}|f_{1}) \ t(e_{2}|f_{1}) + t(e_{1}|f_{1}) \ t(e_{2}|f_{2}) +$$

$$+ t(e_{1}|f_{2}) \ t(e_{2}|f_{0}) + t(e_{1}|f_{2}) \ t(e_{2}|f_{1}) + t(e_{1}|f_{2}) \ t(e_{2}|f_{2}) =$$

$$= t(e_{1}|f_{0}) \ (t(e_{2}|f_{0}) + t(e_{2}|f_{1}) + t(e_{2}|f_{2})) +$$

$$+ t(e_{1}|f_{1}) \ (t(e_{2}|f_{1}) + t(e_{2}|f_{1}) + t(e_{2}|f_{2})) +$$

$$+ t(e_{1}|f_{2}) \ (t(e_{2}|f_{2}) + t(e_{2}|f_{1}) + t(e_{2}|f_{2})) =$$

$$= (t(e_{1}|f_{0}) + t(e_{1}|f_{1}) + t(e_{1}|f_{2})) \ (t(e_{2}|f_{2}) + t(e_{2}|f_{1}) + t(e_{2}|f_{2}))$$

• Combine what we have:

$$p(\mathbf{a}|\mathbf{e}, \mathbf{f}) = p(\mathbf{e}, \mathbf{a}|\mathbf{f})/p(\mathbf{e}|\mathbf{f})$$

$$= \frac{\frac{\epsilon}{(l_f+1)^{l_e}} \prod_{j=1}^{l_e} t(e_j|f_{a(j)})}{\frac{\epsilon}{(l_f+1)^{l_e}} \prod_{j=1}^{l_e} \sum_{i=0}^{l_f} t(e_j|f_i)}$$

$$= \prod_{j=1}^{l_e} \frac{t(e_j|f_{a(j)})}{\sum_{i=0}^{l_f} t(e_j|f_i)}$$

IBM Model 1 and EM: Maximization Step

- Now we have to collect counts
- Evidence from a sentence pair **e**, **f** that word e is a translation of word f:

$$c(e|f; \mathbf{e}, \mathbf{f}) = \sum_{a} p(a|\mathbf{e}, \mathbf{f}) \sum_{j=1}^{l_e} \delta(e, e_j) \delta(f, f_{a(j)})$$

• With the same simplication as before:

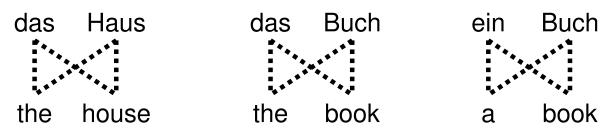
$$c(e|f; \mathbf{e}, \mathbf{f}) = \frac{t(e|f)}{\sum_{i=0}^{l_f} t(e|f_i)} \sum_{j=1}^{l_e} \delta(e, e_j) \sum_{i=0}^{l_f} \delta(f, f_i)$$

IBM Model 1 and EM: Maximization Step

After collecting these counts over a corpus, we can estimate the model:

$$t(e|f; \mathbf{e}, \mathbf{f}) = \frac{\sum_{(\mathbf{e}, \mathbf{f})} c(e|f; \mathbf{e}, \mathbf{f})}{\sum_{f} \sum_{(\mathbf{e}, \mathbf{f})} c(e|f; \mathbf{e}, \mathbf{f}))}$$

Convergence



e	f	initial	1st it.	2nd it.	3rd it.	 final
the	das	0.25	0.5	0.6364	0.7479	 1
book	das	0.25	0.25	0.1818	0.1208	 0
house	das	0.25	0.25	0.1818	0.1313	 0
the	buch	0.25	0.25	0.1818	0.1208	 0
book	buch	0.25	0.5	0.6364	0.7479	 1
a	buch	0.25	0.25	0.1818	0.1313	 0
book	ein	0.25	0.5	0.4286	0.3466	 0
a	ein	0.25	0.5	0.5714	0.6534	 1
the	haus	0.25	0.5	0.4286	0.3466	 0
house	haus	0.25	0.5	0.5714	0.6534	 1

Perplexity

- How well does the model fit the data?
- Perplexity: derived from probability of the training data according to the model

$$\log_2 PP = -\sum_s \log_2 p(\mathbf{e}_s|\mathbf{f}_s)$$

• Example $(\epsilon=1)$

	initial	1st it.	2nd it.	3rd it.	 final
p(the haus das haus)	0.0625	0.1875	0.1905	0.1913	 0.1875
p(the book das buch)	0.0625	0.1406	0.1790	0.2075	 0.25
p(a book ein buch)	0.0625	0.1875	0.1907	0.1913	 0.1875
perplexity	4095	202.3	153.6	131.6	 113.8

Higher IBM Models

IBM Model 1	lexical translation
IBM Model 2	adds absolute reordering model
IBM Model 3	adds fertility model
IBM Model 4	relative reordering model
IBM Model 5	fixes deficiency

- Only IBM Model 1 has global maximum
 - training of a higher IBM model builds on previous model
- Computationally biggest change in Model 3
 - trick to simplify estimation does not work anymore
 - → exhaustive count collection becomes computationally too expensive
 - sampling over high probability alignments is used instead

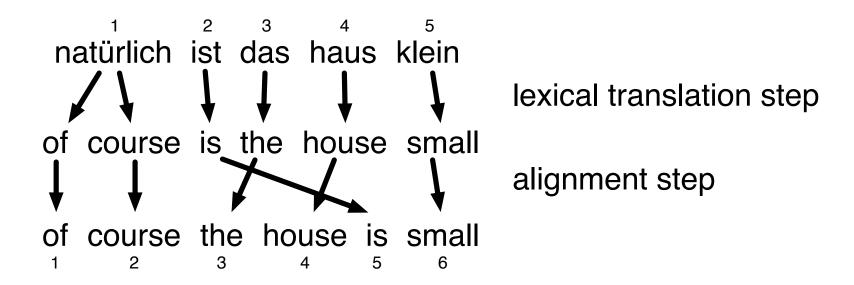
Reminder: IBM Model 1

- Generative model: break up translation process into smaller steps
 - IBM Model 1 only uses lexical translation
- Translation probability
 - for a foreign sentence $\mathbf{f} = (f_1, ..., f_{l_f})$ of length l_f
 - to an English sentence $\mathbf{e}=(e_1,...,e_{l_e})$ of length l_e
 - with an alignment of each English word e_j to a foreign word f_i according to the alignment function $a:j\to i$

$$p(\mathbf{e}, a|\mathbf{f}) = \frac{\epsilon}{(l_f + 1)^{l_e}} \prod_{j=1}^{l_e} t(e_j|f_{a(j)})$$

- parameter ϵ is a normalization constant

Adding a model of alignment



- Modeling alignment with an alignment probability distribution
- Translating foreign word at position i to English word at position j:

$$a(i|j, l_e, l_f)$$

Putting everything together

$$p(\mathbf{e}, a|\mathbf{f}) = \epsilon \prod_{j=1}^{l_e} t(e_j|f_{a(j)}) \ a(a(j)|j, l_e, l_f)$$

• EM training of this model works the same way as IBM Model 1

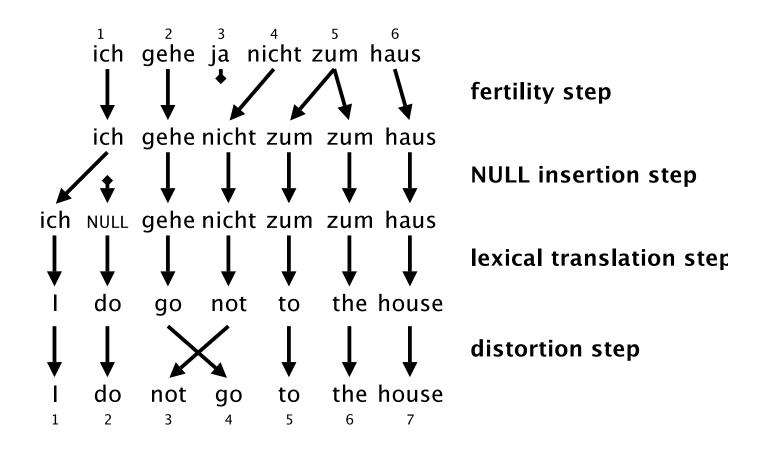
Interlude: HMM Model

- Words do not move independently of each other
 - they often move in groups
 - → condition word movements on previous word
- HMM alignment model:

$$p(a(j)|a(j-1), l_e)$$

- EM algorithm application harder, requires dynamic programming
- IBM Model 4 is similar, also conditions on word classes

Adding a model of fertilty



IBM Model 3: Fertility

- Fertility: number of English words generated by a foreign word
- Modelled by distribution $n(\phi|f)$
- Example:

```
n(1|\text{haus}) \simeq 1

n(2|\text{zum}) \simeq 1

n(0|\text{ja}) \simeq 1
```

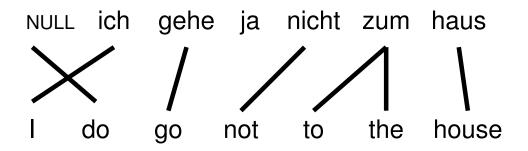
Sampling the Alignment Space

- Training IBM Model 3 with the EM algorithm
 - The trick that reduces exponential complexity does not work anymore
 - → Not possible to exhaustively consider all alignments
- Finding the most probable alignment by hillclimbing
 - start with initial alignment
 - change alignments for individual words
 - keep change if it has higher probability
 - continue until convergence
- Sampling: collecting variations to collect statistics
 - all alignments found during hillclimbing
 - neighboring alignments that differ by a move or a swap

- Better reordering model
- Reordering in IBM Model 2 and 3
 - recall: $d(j||_i, l_e, lf)$
 - for large sentences (large l_f and l_e), sparse and unreliable statistics
 - phrases tend to move together
- Relative reordering model: relative to previously translated words (cepts)

IBM Model 4: Cepts

Foreign words with non-zero fertility forms cepts (here 5 cepts)



cept π_i	π_1	π_2	π_3	π_4	π_5
foreign position $[i]$	1	2	4	5	6
foreign word $f_{[i]}$	ich	gehe	nicht	zum	haus
English words $\{e_j\}$	I	go	not	to,the	house
English positions $\{j\}$	1	4	3	5,6	7
center of cept \odot_i	1	4	3	6	7

IBM Model 4: Relative Distortion

j	1	2	3	4	5	6	7
e_{j}	I	do	not	go	to	the	house
in cept $\pi_{i,k}$	$\pi_{1,0}$	$\pi_{0,0}$	$\pi_{3,0}$	$\pi_{2,0}$	$\pi_{4,0}$	$\pi_{4,1}$	$\pi_{5,0}$
\odot_{i-1}	0	_	4	1	3	-	6
$j-\odot_{i-1}$	+1	-	-1	+3	+2	-	+1
distortion	$d_1(+1)$	1	$d_1(-1)$	$d_1(+3)$	$d_1(+2)$	$d_{>1}(+1)$	$d_1(+1)$

- Center \odot_i of a cept π_i is ceiling(avg(j))
- Three cases:
 - uniform for NULL generated words
 - first word of a cept: d_1
 - next words of a cept: $d_{>1}$

Word Classes

Some words may trigger reordering → condition reordering on words

for initial word in cept: $d_1(j - \odot_{[i-1]} | f_{[i-1]}, e_j)$

for additional words: $d_{>1}(j - \Pi_{i,k-1}|e_j)$

Sparse data concerns → cluster words into classes

for initial word in cept: $d_1(j - \odot_{\lceil i-1 \rceil} | \mathcal{A}(f_{\lceil i-1 \rceil}), \mathcal{B}(e_j))$

for additional words: $d_{>1}(j - \Pi_{i,k-1} | \mathcal{B}(e_j))$

- IBM Models 1–4 are *deficient*
 - some impossible translations have positive probability
 - multiple output words may be placed in the same position
 - → probability mass is wasted

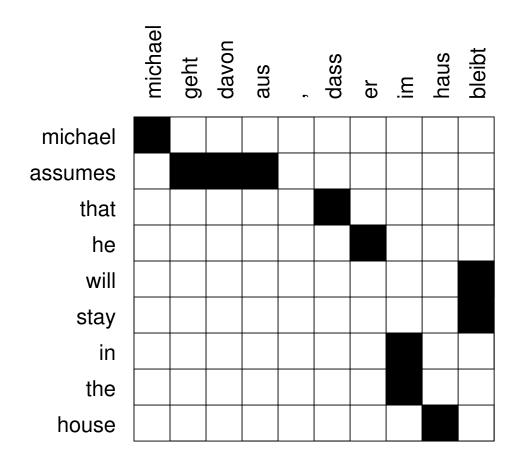
• IBM Model 5 fixes deficiency by keeping track of vacancies (available positions)

Conclusion

- IBM Models were the pioneering models in statistical machine translation
- Introduced important concepts
 - generative model
 - EM training
 - reordering models
- Only used for niche applications as translation model
- ... but still in common use for word alignment (e.g., GIZA++ toolkit)

Word Alignment

Given a sentence pair, which words correspond to each other?



Measuring Word Alignment Quality

- Manually align corpus with sure (S) and possible (P) alignment points $(S \subseteq P)$
- Common metric for evaluation word alignments: Alignment Error Rate (AER)

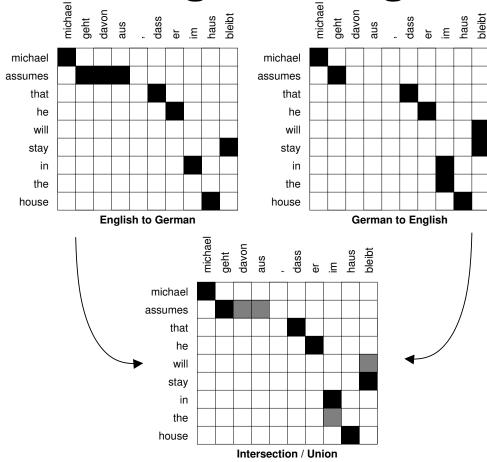
$$\mathsf{AER}(S,P;A) = \frac{|A \cap S| + |A \cap P|}{|A| + |S|}$$

- \bullet AER = 0: alignment A matches all sure, any possible alignment points
- However: different applications require different precision/recall trade-offs

Word Alignment with IBM Models

- IBM Models create a many-to-one mapping
 - words are aligned using an alignment function
 - a function may return the same value for different input (one-to-many mapping)
 - a function can not return multiple values for one input (no many-to-one mapping)
- Real word alignments have many-to-many mappings

Symmetrizing Word Alignments



- Intersection of GIZA++ bidirectional alignments
- Grow additional alignment points [Och and Ney, CompLing2003]

Discriminative Training Methods

- Given some annotated training data, supervised learning methods are possible
- Structured prediction
 - not just a classification problem
 - solution structure has to be constructed in steps
- Many approaches: maximum entropy, neural networks, support vector machines, conditional random fields, MIRA, ...
- Small labeled corpus may be used for parameter tuning of unsupervised aligner [Fraser and Marcu, 2007]

Better Generative Models

- Aligning phrases
 - joint model [Marcu and Wong, 2002]
 - problem: EM algorithm likes really long phrases

- Fraser's LEAF
 - decomposes word alignment into many steps
 - similar in spirit to IBM Models
 - includes step for grouping into phrase

Summary

- Lexical translation
- Alignment
- Expectation Maximization (EM) Algorithm
- IBM Models 1–5
 - IBM Model 1: lexical translation
 - IBM Model 2: alignment model
 - IBM Model 3: fertility
 - IBM Model 4: relative alignment model
 - IBM Model 5: deficiency
- Word Alignment